# THE ELECTRONIC CLASSIFIED TRACKER

By

Coronel Data Processing, LLC

www.coroneldp.com

© Copyright 2009-2015 All Rights Reserved



### The Business That Does Not Advertise Will Die!



"A business man awakes from sleeping on his advertised mattress, showers with advertised soap, shaves with an advertised razor, puts on advertised clothes, drinks a cup of advertised coffee, drives his advertised car to his business, which is failing because he believes that advertising doesn't work. He then advertises his business for sale when it is about to go under."









## Advertising Can Be Time Consuming And Very Expensive!

While large companies have large advertising "WAR CHESTS" and experts on staff to tackle this problem and can afford hit and miss advertising to see which ads and/or products work the best, most small and home-based businesses do not.



Large companies have large advertising war chests



Small companies have limited advertising funds



### The Electronic Classified Tracker™

Coronel Data Processing has developed a classified tracking program solution, especially created with the aggressive small business and home-based entrepreneur in mind!



Create, post, organize, and track advertisements



Customers locate your products and services



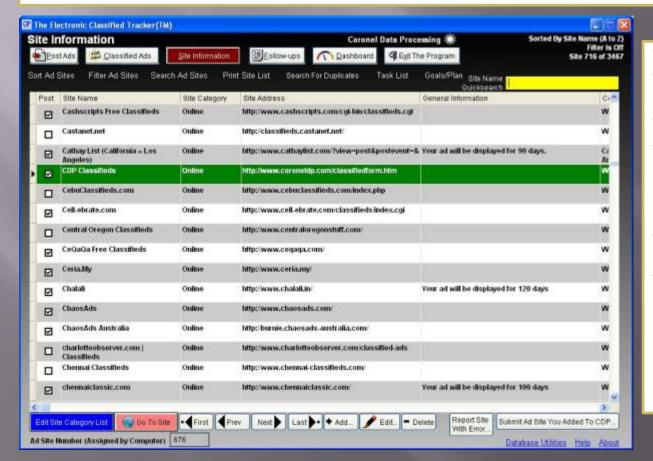
Sales are increased



#### Site Information Module



In **The Electronic Classified Tracker**<sup>™</sup> we have placed **OVER 3,000 AD SITES** that you can immediately post ads to. Even the most experienced Internet surfers and site hunters would take weeks to months of aggressive work to compile this list of valuable sites. And most of these sites allow you to place **FREE** classified ads! These free ad sites provide a great method to try different ad copies you create to see which ad pulls in the best and most leads.



With The Electronic Classified Tracker<sup>TM</sup> You are not limited to the sites in our program. You may do you own research, which we HIGHLY encourage, and come across that **GOLDEN SITE** which provides the perfect niche for your particular product or service. Add it to the site list! You can even use our program to track ads posted to traditional media (e.g., newspaper or radio) and use all the available program tools to track your success.



#### Classified Ads Module



We realized as we were developing **The Electronic Classified Tracker**<sup>™</sup> that a solution was needed to easily play with different ad copy. Thus, we added a module in the program that allows you to add and edit the classified ads you want to post. It is designed to allow you to concentrate solely on creating your ad copy. The ads are listed in a form format, displaying one record at a time.



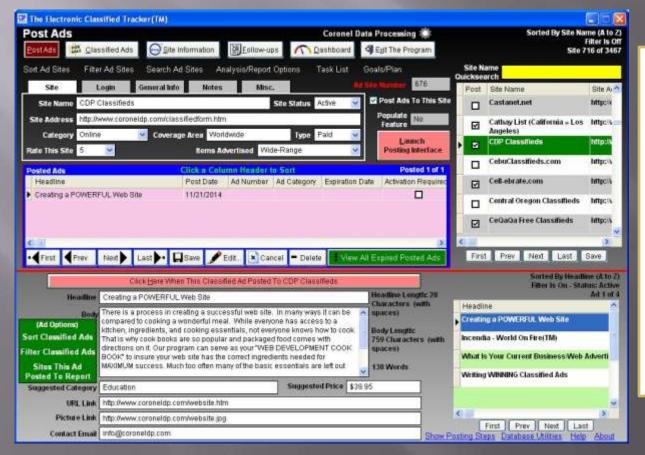
Wording your ad just right is the hardest part of any successful advertising campaign. That is why in this module we have included an option called "WRITING CLASSIFIED AD TIPS". Here we give advice and tips on how to write winning classified ads and we talk about developing a powerful "follow-up" campaign which is key to your advertising success.



#### Post Ads Module



In **The Electronic Classified Tracker**<sup>™</sup> we have placed a module that allows you to work with the Ad Sites and Classified Ads together for quick and easy posting. This module is the main posting command center of the program. The Post Ads module is divided into two main window panes separated by a red line: the **Ad Site** section and the **Classified Ad** section.



The top half of the screen is the "Ad Site" section. Use it to navigate the ad sites stored in the database. It has sort, filter, search. and analysis / report options. There is an option to launch the Posting Interface.

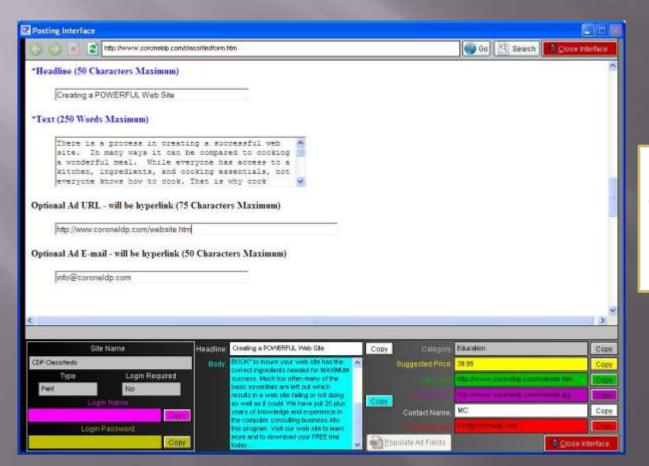
The lower half of the screen is the "Classified Ad" section. Use it to navigate the different classified ads you created under the Classified Ads module. It has its own sort and filter options.



#### Posting Interface



In **The Electronic Classified Tracker**<sup>™</sup> we have placed a **Posting Interface** option to make the posting to the Ad Sites an easy process. Once you close the interface, an option will come up to add the Classified Ad to the **Posted Ads** section (you can add it later if you like). When you add a **Classified Ad** to the **Posted Ads** section, the values in the **Dashboard** module will update, accordingly.



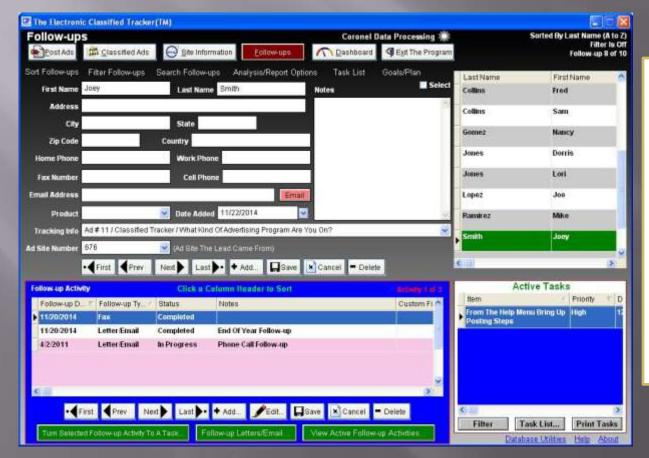
Click Launch Posting Interface in the Post Ads module (Screen Top Half). The Ad Site will open with the current classified ad information in the Posting Interface window



#### Follow-ups Module



Staying on top of a good follow-up plan is key in all successful advertising campaigns. You need to determine what is working and what is not! Thus, in **The Electronic Classified Tracker**<sup>TM</sup> we have included a module that allows you to easily track follow-up leads. Use it to insure that no follow-up lead ever falls between the cracks.



Below the lead information fields is the "Follow-up Activity" table. This table will list all the follow-up activity for the lead being displayed. It has its own set of navigation and editing command buttons.

There is an option to print or email "preset" letters that help you stay in contact with your leads. Use or modify one of the letters we provide, or create your own.



#### Dashboard Module



The Electronic Classified Tracker™ Dashboard is a one-stop view summary area. The primary function of the Dashboard is similar to the function of a dashboard used in an automobile. It provides various readouts of how the tracker "engine" is performing. These key performance indicators can help you determine program activity, what is working, and how to stay on top of it all.



The lower right of the screen has options to filter the information being displayed by date in the two right sections.

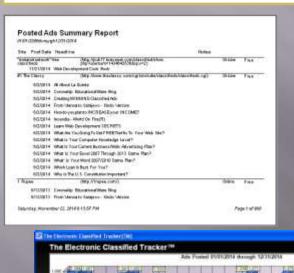
The upper right of the screen has options to view the Web Stats, Task List, Goals/Plan, and Active Follow-up Activities.



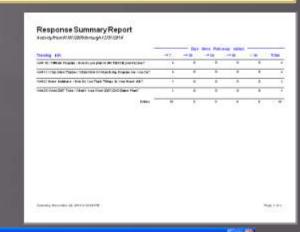
#### Reports/Charts

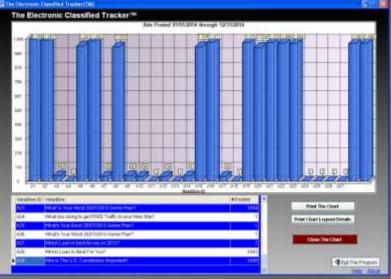


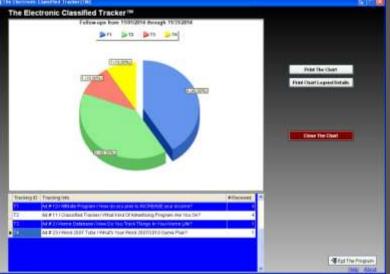
As professional database designers, we know that information that is easily available is power! You need to be able to analyze and view your data different ways and you need to be able to do it quickly. So we have placed throughout **The Electronic Classified Tracker**<sup>TM</sup> program various report and chart options.













#### Tracker Goals/Plan



The Electronic Classified Tracker™ Goals/Plan feature is an option that will help you develop an advertising plan that works best for you. To get the most out of this program, you must learn as many as its features as possible. And then you must plan on how you will use the program. Is your goal to generate direct sales, leads, or both? Do you want to increase web traffic or foot traffic to your brick and mortar site? Are you planning a wide area campaign or targeting certain niche? Whatever you plan, our program can help you remain focused!

oals L	■IST   ▼ Filter Goals	Print Goals		Task List		Goal 1 of 1
Priority		Category	My Goal	Goal Achieved	Notes	
	Learn The Electronic Classified Tracker general interface (visit program help)	Program	✓			
2	2 Learn the main features of the Site Information module	Program	☑			
	3 Learn the main features of the Classified Ads module	Program	☑			
	4 Learn the main features of the Post Ads module	Program	Ø			
	5 Learn the main features of the Follow-ups modules	Program	Ø			
	6 Create first ad	Advertising	☑	0		
	7 Post first ad	Advertising	☑			
	8 Gain direct leads for products or services being sold	Advertising	☑			
	9 Increase web traffic hits and visits	Advertising				
1	10 Increase brick and mortar traffic visits to physical store/office	Advertising				
1	11 Improve web Search Engine Optimization (SEO)	Advertising				
1	12 Learn to read the data summaries displayed on the Dashboard	Program	☑			



#### Conclusion

As you can see, The Electronic Classified Tracker<sup>TM</sup> has lots of BELLS AND WHISTLES! As professional computer trainers, we know the importance of learning how to use a program to get the most out of it. To help sort all this program has to offer out, we have added a HELP FEATURE that clearly explains all the parts of the program. There is even a "SHOW POSTING STEPS" interface that will walk you through step by step to create and post your first ad.

Now you must answer for yourself one of the most important questions in any business, "Can you afford NOT to advertise?"

Order The Electronic Classified Tracker<sup>TM</sup> today by visiting www.coroneldp.com.

